

COLOR & FINISH OPTIONS

Follow the steps outlined below to configure your product. The image pictured will indicate in green what area of the product you are selecting a finish for.

STEP 1 I AMINATE

WHITEBOARD LAMINATE

WHITE (949-90)

*Due to the angled design of the E-Kiosk, woodgrain and directional pattern laminate have an upcharge



WOODGRAIN LAMINATE

(4996-38)		
KENSINGTON MAPLE (10776-60)	114	











BURNT STRAND (6307-58)

PATTERN LAMINATE
















ORANGE FELT

(4973-58)

CLASSIC LINEN (4944-38) EARTHEN WARP



























(8826-58)







^{*}For additional laminate options, please contact your salesperson.

Differences between the printing process and production techniques may cause slight variations in the color swatches shown here and the actual manufactured product. We highly recommend requesting a sample of the finish for a more exact representation of the color. All samples are subject to availability at the time of ordering. Finish options are subject to change without notice.

NATURAL GRAY

FELT (4971-58)



COLOR & FINISH OPTIONS

Continue to follow the steps outlined below to configure your product. The image pictured will indicate in green what area of the product you are selecting a finish for.

STEP 1 LAMINATE CONTINUED

SOLID LAMINATE



^{*}For additional laminate options, please contact your salesperson.

CITADEL

(1097-58)

NORTH SEA

(D90-60)

CASSIS

(6903-58)

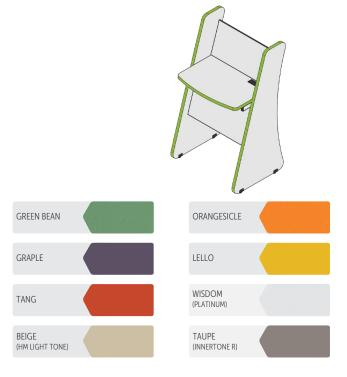
(D501-60)

ORANGE GROVE

STEP 2 EDGE

STANDARD EDGE COLOR OPTIONS





Differences between the printing process and production techniques may cause slight variations in the color swatches shown here and the actual manufactured product. We highly recommend requesting a sample of the finish for a more exact representation of the color. All samples are subject to availability at the time of ordering. Finish options are subject to change without notice.




COLOR & FINISH OPTIONS

Continue to follow the steps outlined below to configure your product. The image pictured will indicate in green what area of the product you are selecting a finish for.

STEP 3 PAINT

STANDARD PAINT COLOR OPTIONS



Differences between the printing process and production techniques may cause slight variations in the color swatches shown here and the actual manufactured product. We highly recommend requesting a sample of the finish for a more exact representation of the color. All samples are subject to availability at the time of ordering. Finish options are subject to change without notice.